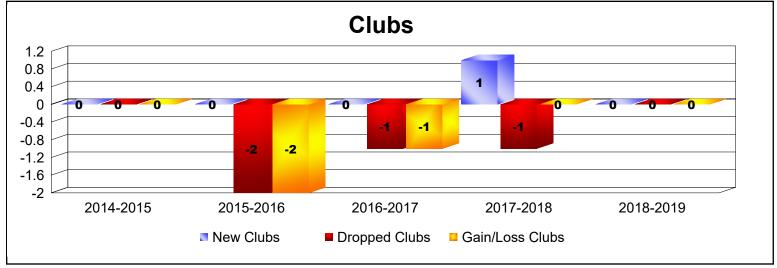
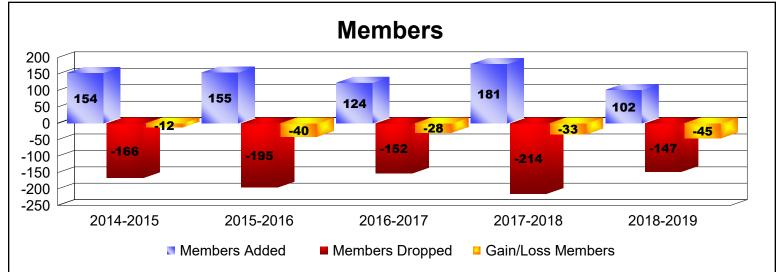
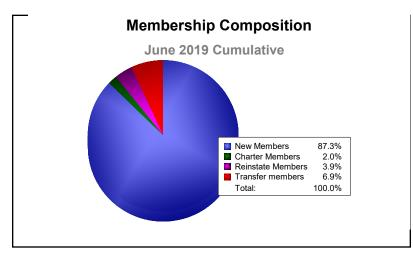
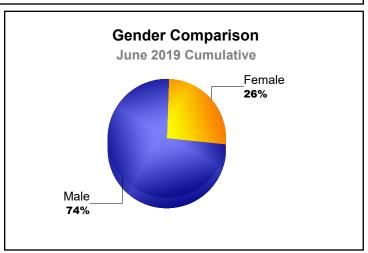
District 30 M As of June 2019 Cumulative

Year	New Clubs	Dropped Clubs	Gain/ Loss Clubs	New Members	Charter Members	Reinstate Members	Transfer Members	Total Member Added	Total Members Dropped	Gain/ Loss Members
2014-2015	0	0	0	143	1	4	6	154	-166	-12
2015-2016	0	-2	-2	144	0	8	3	155	-195	-40
2016-2017	0	-1	-1	113	0	4	7	124	-152	-28
2017-2018	1	-1	0	134	24	5	18	181	-214	-33
2018-2019	0	0	0	89	2	4	7	102	-147	-45
Average	0	-1	-1	125	5	5	8	143	-175	-32









MBR0065 Page 1 of 1 10/23/2019 1:29:20PM